



Investor Communication Performance overview – Q4 & FY15



Disclaimer

This presentation is for information purpose only and does not constitute an offer, solicitation or advertisement with respect to the purchase or sale of any security of Punj Lloyd (the "Company") and no part of it shall form the basis of or be relied upon in connection with any contract or commitment whatsoever.

This presentation is not a complete description of the Company. Certain statements in the presentation and, if applicable, the subsequent question and answer session and discussions concerning the Company's future growth prospects contain words or phrases that are forward looking statements. All forward looking statements are subject to risks, uncertainties and assumptions that could cause actual results to differ materially from those contemplated by the relevant forward looking statement. Any opinion, estimate or projection herein constitutes a judgment as of the date of this presentation, and there can be no assurance that future results or events will be consistent with any such opinion, estimate or projection. The information in this presentation is subject to change without notice, its accuracy is not guaranteed, it may be incomplete or condensed and it may not contain all material information concerning the Company. We do not have any obligation to, and do not intend to, update or otherwise revise any statements reflecting circumstances arising after the date of this presentation or to reflect the occurrence of underlying events, even if the underlying assumptions do not come to fruition.

All information contained in this presentation has been prepared solely by the Company. No information contained herein has been independently verified by anyone else. No representation or warranty (express or implied) of any nature is made nor is any responsibility or liability of any kind accepted with respect to the truthfulness, completeness or accuracy of any information, projection, representation or warranty (expressed or implied) or omissions in this presentation. Neither the Company nor anyone else accepts any liability whatsoever for any loss, howsoever, arising from any use or reliance on this presentation or its contents or otherwise arising in connection therewith. This presentation may not be used, reproduced, copied, distributed, shared, or disseminated in any other manner.



Punj Lloyd – The Group

Punj Lloyd Limited (A Diversified Global EPC Conglomerate)

Energy

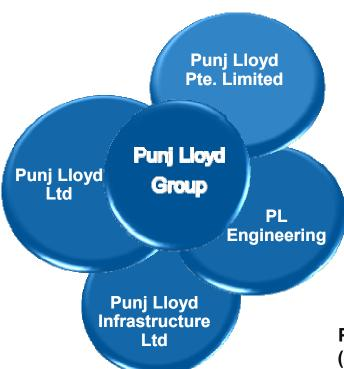
- Oil & Gas Offshore Platform,
 Onshore Field Development,
 Pipelines, Tankage and Terminals,
 Process Plants,
- Power: Thermal, Nuclear
- Renewables: Non-conventional
 Power, Bio Fuels, Green Buildings &
 Infrastructure and Water

Infrastructure

- Transport :Subways & Metro Systems,
 Airports, Highways & Expressways,
 Tunnels & Caverns, Seaports &
 Terminals, Bridges, Flyovers &
 Interchanges
- Utilities : Reservoirs & Treatment Plants
- Building: Hospitality & Leisure,
 Commercial, Industrial, Institutional,
 Residential Complexes, Healthcare &
 Townships & Industrial Parks

Defence

- Land Systems, Aviation and Defence Electronics
- Onshore Drilling
- Polymers, Petrochemicals & Chemicals



Punj Lloyd Infrastructure Ltd (Project Development Company)

- Transportation, Energy & Urban Infrastructure
- Focused on Public Private Partnership

Punj Lloyd Pte Limited (One of the leading South East Asian Co.)

- Primarily a holding and investment Company
- Operates in South East Asia in buildings, transportation, civil construction for various utilities, oil and gas pipelines, refineries and tankage
- Major subsidiaries (contributing around 85% to total net sales)
- Sembawang Engineers & Constructors
 Pte Ltd
- Punj Lloyd Oil & Gas Sdn Bhd
- PT. Punj Lloyd Indonesia

PL Engineering Limited (An Engineering Services Co.)

- Oil & Gas
- Petrochemicals, Chemicals & Fertilizers
- Power : Nuclear & Thermal
- Automotive & Aerospace



Business Structure & Solutions

Oil & Gas	Onshore & Offshore Pipelines, Onshore & Offshore field Development, Gas Processing, Tankage and Terminals
Process	Refineries, Polymers & Petrochemicals, Chemicals
Power	Thermal, Nuclear
Utilities	Water & Sewage Treatment Facilities, Reservoirs, Centralized Utilized
Infrastructure	Subway & Metro Systems, Airports, Highways & Expressways, Bridges, Flyovers & Interchanges, Tunnels & Caverns, Seaports & Terminals
Buildings	Hospitality & Leisure, Commercial, Industrial, Institutional & Residential Complexes, Healthcare, Townships & Industrial Parks
Asset Management	Asset Preservation & Maintenance













Financial Results & Operating Highlights

Q4 & FY15





Q4 – FINANCIAL OVERVIEW (STANDALONE)

	Q4 FY15	Q3 FY15	Q4 FY14
Revenue	1,249	1,264	2,024
Other Incomes	611	155	25
TOTAL INCOME	1,860	1,419	2,048
Cost of Sales	(1,065)	(1,320)	(1,763)
EBIDTA	794	99	285
EBIDTA %	43%	7%	14%
Finance cost	(189)	(243)	(219)
Depreciation	(71)	(74)	(65)
PBT	534	(218)	0
Тах	(266)	70	0
PAT	269	(148)	0



FY15 – FINANCIAL OVERVIEW

	Standalone		Consol	idated
	FY15	FY14	FY15	FY14
Revenue	4,882	8,229	7,090	10,855
Other Incomes	807	282	785	319
TOTAL INCOME	5,689	8,511	7,875	11,174
Cost of Sales	(5,128)	(7,483)	(7,624)	(10,536)
EBIDTA	561	1,028	251	638
EBIDTA %	10%	12%	3%	6%
Finance cost	(860)	(771)	(1,002)	(882)
Depreciation	(314)	(245)	(470)	(392)
PBT	(613)	12	(1,221)	(636)
Тах	106	(4)	67	(8)
PAT	(507)	8	(1,154)	(644)



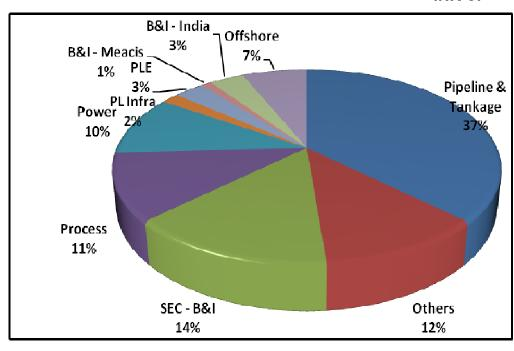
Borrowings – as on March 31, 2015 (Consolidated)

E&C Activities (A)	6,258
Development Activities (B)	883
Gross Borrowing (C=A+B)	7,141
Less - Cash & Bank Balance (D)	640
Net Borrowing (E=C-D)	6,501



Segment Revenue (Consolidated) – FY15

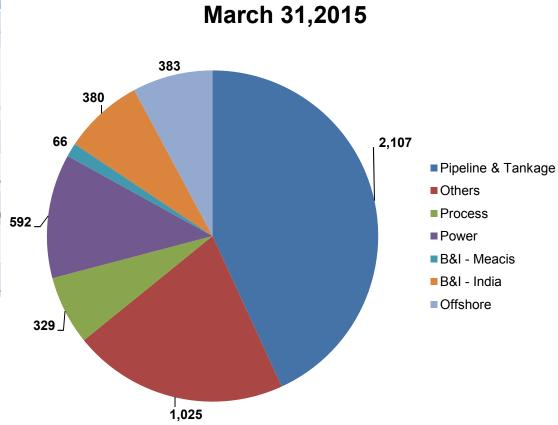
Revenue	March 31,2015
Pipeline & Tankage	2,617
Others	832
SEC - B&I	1,031
Process	784
Power	704
PL Infra	125
PLE	215
B&I - Meacis	72
B&I - India	246
Offshore	464
Total	7,090





Segment Revenue (Standalone) – FY15

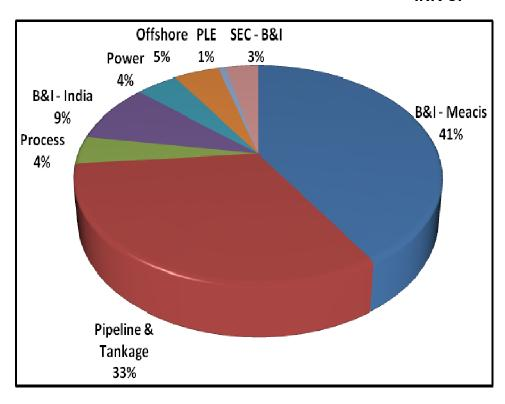
Revenue	March 31,2015
Pipeline & Tankage	2,107
Others	1,025
Process	329
Power	592
B&I - Meacis	66
B&I - India	380
Offshore	383
Total	4,882





ORDER BACKLOG (Consolidated) *

Order backlog	March 31,2015
B&I - Meacis	8,681
Pipeline & Tankage	6,891
Process	844
B&I - India	1,885
Power	936
Offshore	1,015
PLE	173
SEC - B&I	727
Total	21,152



^{*} Order Backlog comprises of unexecuted orders as on Mar 31, 2015 plus new orders received after that date.



Recovery of Claims - Status

 Management's efforts and focus on settling claims has borne fruit this year with Punj Lloyd receiving an amount of Rs 745 crore in FY15. The funds have been useful in helping us tide over difficult liquidity situation

Monetization of Non-Core Assets

- Punj Lloyd sold the entire 17.74% stake in Medanta to Dunearn Investments (Mauritius) Pte Ltd, a wholly-owned subsidiary of Temasek in January 2015
- The Company is also looking to monetize some other non core assets



Key orders received*

New orders during the year	Amount
Rapid Tank Farm package 22, Malaysia	3,587
Expansion and revamping of Ahmadi Depot - LM , Kuwait	1,428
Asian Highway contract from the Ministry of Road Transport & Highways	666

^{*} Since May 20, 2014, being the date of declaration of previous annual results



About us

Punj Lloyd (BSE SCRIP ID: PUNJLLOYD, NSE SYMBOL: PUNJLLOYD) The Punj Lloyd Group is a diversified international conglomerate offering EPC services in Energy and Infrastructure along with engineering and manufacturing capabilities in the Defence sector. Known for its capabilities in delivering mega projects "on time," thereby ensuring repeat customers, the Group possesses a rich experience of successfully delivered projects across the globe, while maintaining the highest standards of health, safety, environment and quality (HSEQ). Further information about the Group is available at www.punjlloydgroup.com.

For further information please contact:

Punj Lloyd Ltd. Citigate Dewe Rogerson

Tel: 0124 2620 221 Tel: 022 6645 1237 / 1250

Fax: 0124 2620 111 Fax: 022 6645 1200

Email: vinaysood@punjlloyd.com Email: gavin@cdr-india.com

ashwin@cdr-india.com





Thank You